

SPU100 series

The SPU100 series of AC/DC switching mode power supplies provide 100 Watts of continuous output power. All supplies are UL 94V-1 min compliant. All models meet FCC Part-15 class B and CISPR-22 class B emission Limits and are designed to comply with UL/c-UL, TUV/GS and CE marking conformity assessment. All units are 100% burned in and tested.



RoHS₂ 2011/65/EU

100W External Power Supply for General Purpose

FEATURES:

- * Wide Operating Voltage, 90 to 260 VAC, 47 to 63 Hz
- * IEC-320-C14 Input Inlet
- * Single Output
- * Crowbar Mode Over Voltage Protection
- * Active Power Factor Correction
- * DoE VI
- * 3 year warranty

APPLICATIONS:

- * Printer
- * Industrial PC
- * Power Tools
- * DC Moto
- * AV Equipment
- * LED Lighting

GENERAL SPECIFICATION:

- * Short Circuit Protection: Auto Recovery
- * Cooling: Free Air Convection * Flammability Rating: UL94V-1
- * Protection Classes: Class I
- * Safety: UL 60950-1:2nd Edition, IEC 60950-1:2005 /A2:2013,

APPROVALS:

Electr	rical Characteristics:	* Safety: UL 60950-1:2nd Edition, IEC 60950-1:2005 /A2:2013, EN60950-1:2006 /A2:2013, CSA C22.2 No.60950-1-07							
Symbol	Characteristic	Condition	Min.	Тур.	Max.	Unit			
Vins	Safety Approval Input Voltage Range	Safety Approval & Specification in Label	100		240	VAC			
Vin	Input Operate Voltage Range	Detail to see Fig.1	90		260	VAC			
Fi	Input Frequency	Sine wave	47		63	Hz			
PF	Power Factor Correction	Io=Full load, Vin=240VAC	0.95		1				
Po	Output Power Range	See Rating Chart			100	W			
Iil	Low Line Input Current	Full Load, Vin=100VAC		1.2		Α			
Iih	High Line Input Current	Full Load, Vin=240VAC		0.5		Α			
Irl	Low Line Input Inrush Current	Full Load, 25°C, Cool start, Vin=100VAC			50	Α			
Irh	High Line Input Inrush Current	Full Load, 25°C, Cool start, Vin=240VAC			120	Α			
Ik	Safety Ground Leakage Current	Vin=240VAC, Fi=60Hz			0.75	mA			
η	Efficiency	Full Load, Vin=230VAC, Detail to see Rating Chart	See Rating Chart						
Voi	Line Regulation	Full Load, Vin=100~120VAC			1	%			
VoL	Load Regulation	Vin=230VAC, 10~90% Load Change at Condition	3		5	%			
OVP	Over Voltage Protection	Over Voltage Protection	112		132	%			
OLP	Over Load Protection	Recovers automatically after fault condition is removed	110		150	%			
ttr	Time of Transient Response	Io=Full Load to Half Load, Vin=110VAC			4	ms			
thu	Hold-Up Time	Full Load, Vin=100VAC	See Rating Chart			t			
ts	Start-up time	Full Load, Vin=100~240VAC			2	S			
Тс	Temperature Coefficient	Full load, Vin=100~240VAC			±0.04	%/°C			
HV	Dielectric Withstanding Voltage (P-S)	Primary to Secondary			4242	VDC			
Vpg	Dielectric Withstanding Voltage (P-G)	Primary to PE			2121	VDC			
EMI	EMC Emission	Compliance to EN55022 (CISPR22)			В	Class			

Environmental:

Environmental.									
Symbol	Characteristic	Condition	Min.	Тур.	Max.	Unit			
То	Operating Temperature	Detail to see Fig.2 (Derate linearly from 100% load at 40°C to 50% load at 70°C)	0		70	°C			
Ts	Storage Temperature	10 ~ 95% RH	-40		85	°C			
Но	Operating Humidity	non-condensing	0		95%	RH			
Hs	Storage Humidity		0		95%	RH			
ESDa	Electro Static Discharge	Air Discharge, IEC61000-4-2			8	kV			
ESDc	Electro Static Discharge	Contact Discharge, IEC61000-4-2			4	kV			
MTBF	Mean Time Between Failure	Operating Temperature at 25°C, Calculated per MIL-HDBK-217F	100k			h			
ELEV	Operating Altitude (Elevation)	All condition			2000	m			
VBR	Vibration	10 ~ 500Hz, 10min./1cycle, 60min. each along X, Y, Z axes			5	G			
Vsl	Surge Voltage	Line-Neutral			1	kV			
Vsg	Surge Voltage	Line-PE & Neutral-PE			2	kV			

9SINPRO

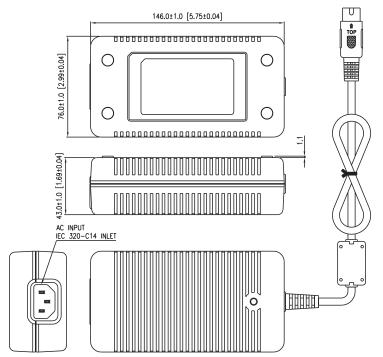
SPU100 series

V2.

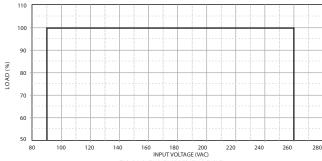
SPECIFICATION NOTE:

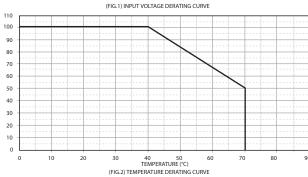
- Output can provide up to peak load when the power supply starts up. Continuous staying in more than rated load is not allowed.
- 2. At factory, in 60% rated load condition, each output is checked to be within voltage accuracy.
- 3. Line regulation is defined by changing $\pm 10\%$ of input voltage from nominal line at rated load.
- 4. Load regulation is defined by changing $\pm 40\%$ of measured output load from 60% rated load.
- Ripple & noise is measured by using 20MHz bandwidth limited oscilloscope and terminated each output with a 0.47uF capacitor at rated load and nominal line.
- 6. Hold up time is measured from the end of the last charging pulse to the time which the main output drops down to low limit of main output at rated load and nominal line.
- 7. Efficiency is measured at rated load, and nominal line.

MECHANICAL DIMENSIONS: (UNIT: mm)



100W External Power Supply for General Purpose





OUTPUT CABLE RECOMMEND:

- 1. Selected output connectors and wire, please refer to Appendix.
- 2. This series is required to use AWG#16×5C/4FT output cable.
- 3. The regulation and efficiency will be changed by modified output cable.

PACKING:

- 1. Net weight: 490~670g approx.
- 2. Optional output connectors available contact sales for details.

Rating Chart:

MODEL NO.	Setting Voltage Range (Factory setting, can't be adjusted)		Output Current (Based on the output volt.)		Maximum Output Pow		Total Regulatior	Typ. Efficiency	Typ. No Load Consumption	Hold-Up Time	Protection
	min	max	min	max	er	ise	tion	icy)ad ion	ne	Mode
	(VDC)	(VDC)	(A)	(A)	(W)	(mVp-p)	(%)	(%)	(W)	(ms)	ē
SPU100-105	11.0	13.0	7.69	9.09	100	130	±5	88	0.21	16	Hiccup
SPU100-106	13.0	16.0	6.25	7.69	100	150	±4	88	0.21	16	Hiccup
SPU100-107	16.0	21.0	4.76	6.25	100	150	±4	88	0.21	16	Hiccup
SPU100-108	21.0	27.0	3.70	4.76	100	150	±4	89	0.21	16	Hiccup
SPU100-109	27.0	33.0	3.03	3.70	100	200	±3	89	0.21	16	Hiccup
SPU100-110	33.0	40.0	2.50	3.03	100	250	±3	89	0.21	16	Hiccup
SPU100-111	40.0	48.0	2.08	2.50	100	300	±3	89	0.21	16	Hiccup

