Industrial



IPU16C series

The IPU16C series of AC/DC switching mode power supplies provide 15 Watts of continuous output power. All supplies are UL 94V-1 min compliant. All models meet FCC Part-15 class B and CISPR-22 class B emission Limits and are designed to comply with UL/c-UL, TUV/GS and CE marking conformity assessment. All units are 100% burned in and tested.



15W External Power Supply for Industrial Purpose

FEATURES:

- * Wide Operating Voltage 80 to 275 VAC,47 to 63 Hz
- * IEC-320-C6 Input Inlet
- * Optional Output Connector (See page appendix)
- * Single Output
- * DoE VI (except IPU16C-101)
- * 5 year warranty



APPLICATIONS:

- * Ethernet Hub
- * Portable Devices
- * Charger
- * Monitor
- * Set-top Box
- * AV Equipment

GENERAL SPECIFICATION:

- * Short Circuit Protection: Auto Recovery
- * Cooling: Free Air Convection * Flammability Rating: UL94V-1
- * Protection Classes: Class I
- * Safety: UL 60950-1:2nd Edition, IEC 60950-1:2005 /A2:2013,

EN60950-1:2006 /A2:2013

APPROVALS:







Electrical Characteristics:

Symbol	Characteristic	Condition	Min.	Тур.	Max.	Unit	
Vins	Safety Approval Input Voltage Range	Safety Approval & Specification in Label	100		240	VAC	
Vin	Input Operate Voltage Range	Detail to see Fig.1	80		275	VAC	
Fi	Input Frequency	Sine wave	47		63	Hz	
Po	Output Power Range	See Rating Chart			15	W	
Iil	Low Line Input Current	Full Load, Vin=100VAC		0.4		Α	
Iih	High Line Input Current	Full Load, Vin=240VAC		0.26		Α	
Irl	Low Line Input Inrush Current	Full Load, 25°C, Cool start, Vin=100VAC			15	Α	
Irh	High Line Input Inrush Current	Full Load, 25°C, Cool start, Vin=240VAC			30	Α	
Ik	Safety Ground Leakage Current	Vin=240VAC, Fi=60Hz			0.75	mA	
η	Efficiency	Full Load, Vin=230VAC, Detail to see Rating Chart	See Rating Chart				
Voi	Line Regulation	Full Load, Vin=100~120VAC	0.5		1	%	
VoL	Load Regulation	Vin=230VAC, 10~90% Load Change at Condition	3		7	%	
OLP	Over Load Protection	Nil.But,Output protected to short circuit conditions					
ttr	Time of Transient Response	Full Load, Vin=110VAC			4	ms	
thu	Hold-Up Time	Full Load, Vin=100VAC	See Rating Chart				
ts	Start-up time	Full Load, Vin=100~240VAC			2	S	
Тс	Temperature Coefficient	Full load, Vin=100~240VAC			±0.04	%/°C	
HV	Dielectric Withstanding Voltage (P-S)	Primary to Secondary			4242	VDC	
Vpg	Dielectric Withstanding Voltage (P-G)	Primary to PE			2594	VDC	
EMI	EMC Emission	Compliance to EN55022 (CISPR22)			В	Class	

Environmental:

Symbol	Characteristic	Condition	Min.	Тур.	Max.	Unit
То	Operating Temperature	Detail to see Fig.2 (Derate linearly from 100% load at 40°C to 50% load at 70°C)	-20		70	°C
Ts	Storage Temperature	10 ~ 95% RH	-40		85	°C
Но	Operating Humidity	non-condensing	0		95%	RH
Hs	Storage Humidity		0		95%	RH
ESDa	Electro Static Discharge	Air Discharge, IEC61000-4-2			8	kV
ESDc	Electro Static Discharge	Contact Discharge, IEC61000-4-2			6	kV
MTBF	Mean Time Between Failure	Operating Temperature at 25°C, Calculated per MIL-HDBK-217F	100k			h
ELEV	Operating Altitude (Elevation)	All condition			2000	m
VBR	Vibration	10 ~ 500Hz, 10min./1cycle, 60min. each along X, Y, Z axes			5	G
Vsl	Surge Voltage	Line-Neutral			1	kV
Vsg	Surge Voltage	Line-PE & Neutral-PE			2	kV

Industrial

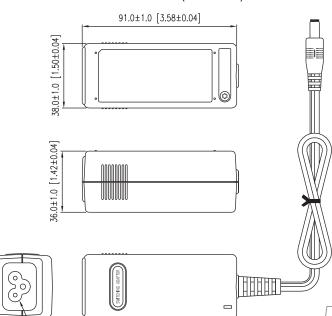
9SINPRO

IPU16C series

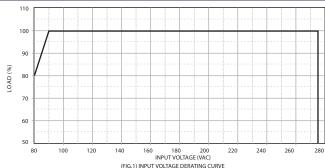
SPECIFICATION NOTE:

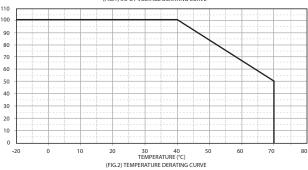
- 1. Output can provide up to peak load when the power supply starts up. Continuous staying in more than rated load is not allowed.
- 2. At factory, in 60% rated load condition, each output is checked to be within voltage accuracy.
- 3. Line regulation is defined by changing ±10% of input voltage from nominal line at rated load.
- 4. Load regulation is defined by changing ±40% of measured output load from 60% rated load.
- 5. Ripple & noise is measured by using 20MHz bandwidth limited oscilloscope and terminated each output with a 0.47uF capacitor at rated load and nominal line.
- 6. Hold up time is measured from the end of the last charging pulse to the time which the main output drops down to low limit of main output at rated load and nominal line.
- 7. Efficiency is measured at rated load, and nominal line.

MECHANICAL DIMENSIONS: (UNIT: mm)



15W External Power Supply for Industrial Purpose



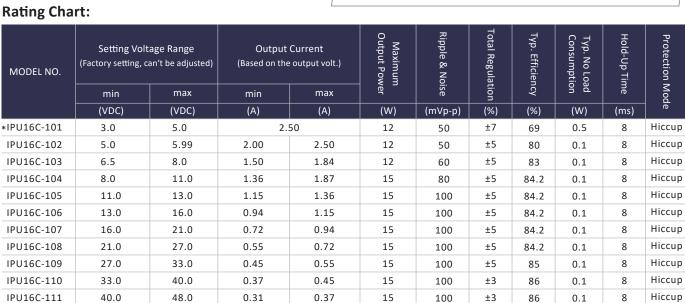


OUTPUT CABLE RECOMMEND:

- 1. Selected output connectors and wire, please refer to Appendix.
- 2. IPU16C-102~107 are required to use AWG#18/4FT output cable.
- 3. IPU16C-108~111 are required to use AWG#20/4FT output cable.
- 4. The regulation and efficiency will be changed by modified output cable.

- 1. Net weight: 165g approx.
- 2. Optional output connectors available contact sales for details.

AC INPUT IEC-320-C6 INLET



^{*}IPU16C-101 is in compliance with CEC IV.



POHL Electronic GmbH Eduard-Maurer-Straße 11a • 16761 Hennigsdorf Tel. +49 3302 81893-0 • Fax +49 3302 81893-99 www.pohl-electronic.de • info@pohl-electronic.de