Genera



SPU150 series

The SPU150 series of AC/DC switching mode power supplies provide 150 Watts of continuous output power . All supplies are UL94V-1 min compliant. All models meet FCC Part-15 class B and CISPR-22 class B emission Limits and are designed to comply with UL/c-UL, TUV/GS and CE marking conformity assessment. All units are 100% burned in and tested.



RoHS2 2011/65/EU

150W External Power Supply for General Purpose

FEATURES:

- * Wide Operating Voltage 90 to 260 VAC,47 to 63 Hz
- * IEC-320-C14 Input Inlet
- * Active Power Factor Correction
- * Single Output
- * ON/OFF SWITCH (Optional)
- * Crowbar Mode Over Voltage Protection
- * DoE VI
- * 3 year warranty

APPLICATIONS:

- * Printer
- * Industrial PC
- * Power Tools
- * DC Moto
- * AV Equipment
- * LED Lighting

GENERAL SPECIFICATION:

- * Short Circuit Protection: Auto Recovery
- * Cooling: Free Air Convection * Flammability Rating: UL94V-1
- * Protection Classes: Class I
- * Safety: UL 60950-1:2nd Edition, CSA C22.2 No.60950-1-07



APPROVALS:

Electrical Characteristics:		EN60950-1:2006 /A2:2013, IEC 60950-1:200	5 /A2:2	.013						
Symbol	Characteristic	Condition	Min.	Тур.	Max.	Unit				
Vins	Safety Approval Input Voltage Range	Safety Approval & Specification in Label	100		240	VAC				
Vin	Input Operate Voltage Range	Detail to see Fig.1	90		260	VAC				
Fi	Input Frequency	Sine wave	47		63	Hz				
PF	Power Factor Correction	Io=Full load, Vin=240VAC	0.95		1					
Po	Output Power Range	See Rating Chart			150	W				
Iil	Low Line Input Current	Full Load, Vin=100VAC		1.89		А				
Iih	High Line Input Current	Full Load, Vin=240VAC		0.78		А				
Irl	Low Line Input Inrush Current	Full Load, 25°C, Cool start, Vin=100VAC			30	Α				
Irh	High Line Input Inrush Current	Full Load, 25°C, Cool start, Vin=240VAC			75	Α				
Ik	Safety Ground Leakage Current	Vin=240VAC, Fi=60Hz			0.75	mA				
η	Efficiency	Full Load, Vin=230VAC, Detail to see Rating Chart	See Rating Chart							
Voi	Line Regulation	Full Load, Vin=100~120VAC			1	%				
VoL	Load Regulation	Vin=230VAC, 10~90% Load Change at Condition		5		%				
OVP	Over Voltage Protection	Over Voltage Protection	112		132	%				
OLP	Over Load Protection	Recovers automatically after fault condition is removed	110		150	%				
ttr	Time of Transient Response	Io=Full Load to Half Load, Vin=110VAC			4	ms				
thu	Hold-Up Time	Full Load, Vin=100VAC	See Rating Chart							
ts	Start-up time	Full Load, Vin=100~240VAC			2	S				
Тс	Temperature Coefficient	Full load, Vin=100~240VAC			±0.04	%/°C				
HV	Dielectric Withstanding Voltage (P-S)	Primary to Secondary			4242	VDC				
Vpg	Dielectric Withstanding Voltage (P-G)	Primary to PE			2121	VDC				
EMI	EMC Emission	Compliance to EN55022 (CISPR22)			В	Class				

Environmental:

Liivii Oilineiitai.										
Symbol	Characteristic	Characteristic Condition				Unit				
То	Operating Temperature	Detail to see Fig.2 (Derate linearly from 100% load at 40°C to 50% load at 70°C)	0		70	°C				
Ts	Storage Temperature	10 ~ 95% RH	-40		85	°C				
Но	Operating Humidity	non-condensing	0		95%	RH				
Hs	Storage Humidity		0		95%	RH				
ESDa	Electro Static Discharge	Air Discharge, IEC61000-4-2			8	kV				
ESDc	Electro Static Discharge	Contact Discharge, IEC61000-4-2			4	kV				
MTBF	Mean Time Between Failure	Operating Temperature at 25°C, Calculated per MIL-HDBK-217F	100k			h				
ELEV	Operating Altitude (Elevation)	All condition			2000	m				
VBR	Vibration	10 ~ 500Hz, 10min./1cycle, 60min. each along X, Y, Z axes			5	G				
Vsl	Surge Voltage	Line-Neutral			1	kV				
Vsg	Surge Voltage	Line-PE & Neutral-PE			2	kV				

9SINPRO

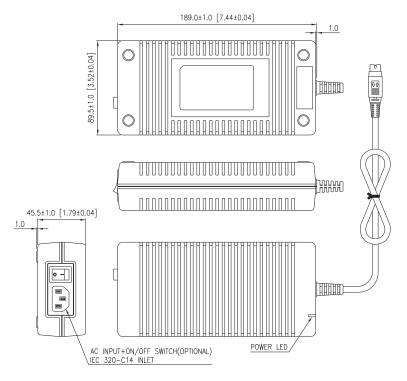
SPU150 series

V2 '

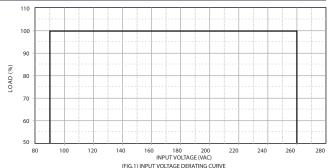
SPECIFICATION NOTE:

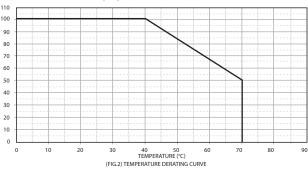
- Output can provide up to peak load when the power supply starts up. Continuous staying in more than rated load is not allowed.
- 2. At factory, in 60% rated load condition, each output is checked to be within voltage accuracy.
- 3. Line regulation is defined by changing $\pm 10\%$ of input voltage from nominal line at rated load.
- 4. Load regulation is defined by changing $\pm 40\%$ of measured output load from 60% rated load.
- Ripple & noise is measured by using 20MHz bandwidth limited oscilloscope and terminated each output with a 0.47uF capacitor at rated load and nominal line.
- 6. Hold up time is measured from the end of the last charging pulse to the time which the main output drops down to low limit of main output at rated load and nominal line.
- 7. Efficiency is measured at rated load, and nominal line.

MECHANICAL DIMENSIONS: (UNIT: mm)



150W External Power Supply for General Purpose





OUTPUT CABLE RECOMMEND:

- 1. Selected output connectors and wire, please refer to Appendix.
- 2. This series is required use AWG#16*2C/4FT output cable.
- 3. The regulation and efficiency will be changed by modified output cable.

PACKING:

- 1. Net weight: 778~800g approx.
- 2. Optional output connectors available contact sales for details.

Rating Chart:

MODEL NO.	Setting Voltage Range (Factory setting, can't be adjusted)	Output Current (Based on the output volt.)	Maximum Output Power	Ripple & Noise	Total Regulation	Typ. Efficiency	No Load Consumption	Hold-Up Time	Protection Mode
	(VDC)	(A)	(W)	(mVp-p)	(%)	(%)	(W)	(ms)	Ф
SPU150-108	24.0	6.25	150	120	±3	89	0.21	20	Hiccup

