

SPU16C series

The SPU16C series of AC/DC switching mode power supplies provide 15 Watts of continuous output power. All supplies are UL 94V-1 min compliant. All models meet FCC Part-15 class B and CISPR-22 class B emission Limits and are designed to comply with UL/c-UL, TUV/GS and CE marking conformity assessment. All units are 100% burned in and tested.





15W External Power Supply for General Purpose

FEATURES:

- * Wide Operating Voltage 90 to 264 VAC,47 to 63 Hz
- * IEC-320-C6 Input Inlet
- * Optional Output Connector (See page appendix)
- * Single Output
- * Class I system
- * DoE VI (except SPU16C-101)
- * 3 year warranty

APPLICATIONS:

- * Ethernet Hub
- * Portable Devices
- * Charger
- * Monitor
- * Set-top Box
- * AV Equipment

GENERAL SPECIFICATION:

- * Short Circuit Protection: Auto Recovery
- * Cooling: Free Air Convection * Flammability Rating: UL94V-1
- * Protection Classes: Class I
- * Safety: UL 60950-1:2nd Edition, IEC 60950-1:2005 /A2:2013, EN60950-1:2006 /A2:2013, CSA C22.2 No.60950-1-07

APPROVALS:









Electrical Characteristics:

Symbol	Characteristic	Condition	Min.	Тур.	Max.	Unit		
Vins	Safety Approval Input Voltage Range	Safety Approval & Specification in Label	100		240	VAC		
Vin	Input Operate Voltage Range	Detail to see Fig.1	90		264	VAC		
Fi	Input Frequency	Sine wave	47		63	Hz		
Po	Output Power Range	See Rating Chart			15	W		
Iil	Low Line Input Current	Full Load, Vin=100VAC		0.4		Α		
Iih	High Line Input Current	Full Load, Vin=240VAC		0.16		Α		
Irl	Low Line Input Inrush Current	Full Load, 25°C, Cool start, Vin=100VAC			15	Α		
Irh	High Line Input Inrush Current	Full Load, 25°C, Cool start, Vin=240VAC			36	Α		
Ik	Safety Ground Leakage Current	Vin=240VAC, Fi=60Hz			0.75	mA		
η	Efficiency	Full Load, Vin=230VAC, Detail to see Rating Chart	Se	See Rating Chart				
Voi	Line Regulation	Full Load, Vin=100~120VAC	0.5		1	%		
VoL	Load Regulation	Vin=230VAC, 10~90% Load Change at Condition	3		7	%		
OLP	Over Load Protection	Nil.But,Output protected to short circuit conditions						
ttr	Time of Transient Response	Io=Full Load to Half Load, Vin=110VAC			4	ms		
thu	Hold-Up Time	Full Load, Vin=100VAC	See Rating Chart					
ts	Start-up time	Full Load, Vin=100~240VAC			2	S		
Тс	Temperature Coefficient	Full load, Vin=100~240VAC			±0.04	%/°C		
HV	Dielectric Withstanding Voltage (P-S)	Primary to Secondary			4242	VDC		
Vpg	Dielectric Withstanding Voltage (P-G)	Primary to PE			2121	VDC		
EMI	EMC Emission	Compliance to EN55022 (CISPR22)			В	Class		

Environmental:

Symbol	Characteristic	Condition	Min.	Тур.	Max.	Unit
То	Operating Temperature	Detail to see Fig.2 (Derate linearly from 100% load at 40°C to 50% load at 70°C)	0		70	°C
Ts	Storage Temperature	10 ~ 95% RH	-40		85	°C
Но	Operating Humidity	non-condensing	0		95%	RH
Hs	Storage Humidity		0		95%	RH
ESDa	Electro Static Discharge	Air Discharge, IEC61000-4-2			8	kV
ESDc	Electro Static Discharge	Contact Discharge, IEC61000-4-2			4	kV
MTBF	Mean Time Between Failure	Operating Temperature at 25°C, Calculated per MIL-HDBK-217F	100k			h
ELEV	Operating Altitude (Elevation)	All condition			2000	m
VBR	Vibration	10 ~ 500Hz, 10min./1cycle, 60min. each along X, Y, Z axes			5	G
Vsl	Surge Voltage	Line-Neutral			1	kV
Vsg	Surge Voltage	Line-PE & Neutral-PE			2	kV

9SINPRO

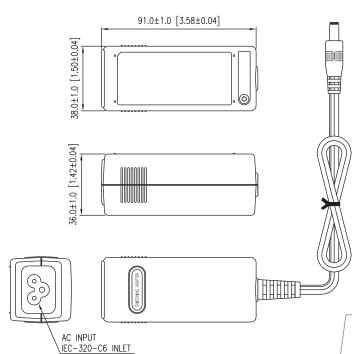
SPU16C series

V2

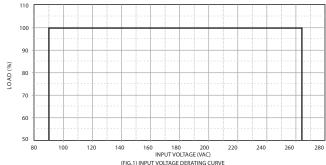
SPECIFICATION NOTE:

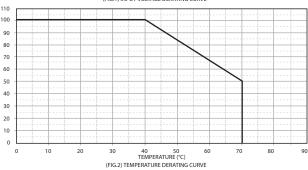
- 1. Output can provide up to peak load when the power supply starts up. Continuous staying in more than rated load is not allowed.
- 2. At factory, in 60% rated load condition, each output is checked to be within voltage accuracy.
- 3. Line regulation is defined by changing $\pm 10\%$ of input voltage from nominal line at rated load.
- 4. Load regulation is defined by changing ±40% of measured output load from 60% rated load.
- Ripple & noise is measured by using 20MHz bandwidth limited oscilloscope and terminated each output with a 0.47uF capacitor at rated load and nominal line.
- Hold up time is measured from the end of the last charging pulse to the time which the main output drops down to low limit of main output at rated load and nominal line.
- 7. Efficiency is measured at rated load, and nominal line.

MECHANICAL DIMENSIONS: (UNIT: mm)



15W External Power Supply for General Purpose





OUTPUT CABLE RECOMMEND:

- 1. Selected output connectors and wire, please refer to Appendix.
- 2. SPU16C-101 is required to use AWG#16/4FT output cable.
- 3. SPU16C-102~107 are required to use AWG#18/4FT output cable.
- 4. SPU16C-108~111 are required to use AWG#20/4FT output cable.
- 5. The regulation and efficiency will be changed by modified output cable.

PACKING:

- 1. Net weight: 165g approx.
- ${\bf 2.\ Optional\ output\ connectors\ available\ contact\ sales\ for\ details.}$



CONSULTING DISTRIBUTOR -

POHL Electronic GmbH Eduard-Maurer-Straße 11a · 16761 Hennigsdorf Tel. +49 3302 81893-0 · Fax +49 3302 81893-99 www.pohl-electronic.de · info@pohl-electronic.de

Rating Chart:

MODEL NO.	Setting Voltage Range (Factory setting, can't be adjusted)		Output Current (Based on the output volt.)		Maximum Output Power	Ripple & No	Total Regulation	Typ. Efficiency	Typ. No Load Consumption	Hold-Up Time	Protection
	min	max (VDC)	min (A)	max (A)	(W)	Noise (mVp-p)	tion (%)	(%)	on d (W)	ਜ਼ਿ (ms)	Mode
	(VDC)										
*SPU16C-101	3.0	5.0	2.	50	12	66	±7	69	0.5	8	Hiccup
SPU16C-102	5.0	5.99	2.00	2.50	12	60	±5	80	0.1	8	Hiccup
SPU16C-103	6.5	8.0	1.50	1.84	12	80	±5	83	0.1	8	Hiccup
SPU16C-104	8.0	11.0	1.36	1.87	15	110	±5	84.2	0.1	8	Hiccup
SPU16C-105	11.0	13.0	1.15	1.36	15	130	±5	84.2	0.1	8	Hiccup
SPU16C-106	13.0	16.0	0.94	1.15	15	150	±5	84.2	0.1	8	Hiccup
SPU16C-107	16.0	21.0	0.72	0.94	15	150	±5	84.2	0.1	8	Hiccup
SPU16C-108	21.0	27.0	0.55	0.72	15	200	±5	84.2	0.1	8	Hiccup
SPU16C-109	27.0	33.0	0.45	0.55	15	200	±5	85	0.1	8	Hiccup
SPU16C-110	33.0	40.0	0.37	0.45	15	250	±3	86	0.1	8	Hiccup
SPU16C-111	40.0	48.0	0.31	0.37	15	250	±3	86	0.1	8	Hiccup
SPU16C-111	40.0	48.0	0.31	0.37	15	250	±3	86	0.1	8	Hic

^{*}SPU16C-101 is in compliance with CEC IV.